ANTHROPOLOGY

Apolipoprotein-ε4 is associated with higher fecundity in a natural fertility population

Benjamin C. Trumble^{1,2}*, Mia Charifson³, Tom Kraft⁴, Angela R. Garcia^{2,5,6}, Daniel K. Cummings⁷, Paul Hooper⁷, Amanda J. Lea^{8,9}, Daniel Eid Rodriguez¹⁰, Stephanie V. Koebele², Kenneth Buetow^{2,11}, Bret Beheim¹², Riana Minocher¹², Maguin Gutierrez¹³, Gregory S. Thomas^{14,15}, Margaret Gatz¹⁶, Jonathan Stieglitz¹⁷*, Caleb E. Finch¹⁸*, Hillard Kaplan⁷*, Michael Gurven¹⁹*

In many populations, the apolipoprotein-ε4 (ΑΡΟΕ-ε4) allele increases the risk for several chronic diseases of aging, including dementia and cardiovascular disease; despite these harmful effects at later ages, the APOEε4 allele remains prevalent. We assess the impact of APOE-ε4 on fertility and its proximate determinants (age at first reproduction, interbirth interval) among the Tsimane, a natural fertility population of forager-horticulturalists. Among 795 women aged 13 to 90 (20% APOE-E4 carriers), those with at least one APOE-E4 allele had 0.3 to 0.5 more children than (ε3/ε3) homozygotes, while those with two APOE-ε4 alleles gave birth to 1.4 to 2.1 more children. APOE-ε4 carriers achieve higher fertility by beginning reproduction 0.8 years earlier and having a 0.23-year shorter interbirth interval. Our findings add to a growing body of literature suggesting a need for studies of populations living in ancestrally relevant environments to assess how alleles that are deleterious in sedentary urban environments may have been maintained by selection throughout human evolutionary history.



INTRODUCTION

In European populations, the apolipoprotein- $\varepsilon 4$ (APOE- $\varepsilon 4$) allele is associated with increased incidence and mortality from several deleterious health conditions, including Alzheimer's type dementia, and cardiovascular disease (1–5). Despite these negative health consequences in many, but not all populations (6), the APOE-ε4 allele, which is ancestral in humans, has a prevalence ranging between 5 and 45% across populations (7). Its persistence over many generations, despite well-documented harms, is an evolutionary puzzle. One reasonable solution to the puzzle would be that fertility benefits might offset any costs to (late life) survival. To date, however, there has been a paucity of research on the reproductive effects of the apolipoprotein isoforms, especially in natural fertility settings (see Table 1 for a summary).

¹School of Human Evolution and Social Change, Arizona State University, Tempe, AZ, USA. ²Center for Evolution and Medicine, Arizona State University, Tempe, AZ, USA. ³Department of Population Health, New York University Grossman School of Medicine, New York City, NY, USA. ⁴Anthropology Department, University of Utah, Salt Lake City, UT, USA. ⁵Scientific Research Core, Phoenix Children's Hospital, Phoenix, AZ, USA. ⁶Department of Child Health, University of Arizona, Tucson, AZ, USA. ⁷Department of Health Economics and Anthropology, Economic Science Institute, Argyros School of Business and Economics, Chapman University, Orange, CA, USA. 8Child and Brain Development Program, Canadian Institute for Advanced Research, Toronto, Ontario, Canada. 9Department of Biological Sciences, Vanderbilt University, Nashville, TN, USA. 10 Universidad de San Simon, Cochabamba, Bolivia. ¹¹School of Life Sciences, Arizona State University, Tempe, AZ, USA. ¹²Max Planck Institute for Evolutionary Anthropology, Leipzig, Germany.
¹³Tsimane Gran Consejo, San Borja, Bolivia.
¹⁴MemorialCare Health System, Fountain Valley, CA, USA. ¹⁵University of California, Irvine, CA, USA. ¹⁶Center for Economic and Social Research, University of Southern California, Los Angeles, CA, USA. ¹⁷Institute for Advanced Study in Toulouse, Université Toulouse 1 Capitole, Toulouse, France. ¹⁸Leonard Davis School of Gerontology and Dornsife College, University of Southern California, Los Angeles, CA, USA. ¹⁹Department of Anthropology, University of California Santa Barbara, Santa Barbara, CA, USA. *Corresponding author. Email: btrumble@asu.edu (B.C.T.); jonathan.stieglitz@iast. fr (J.S.); cefinch@usc.edu (C.E.F.); hkaplan@chapman.edu (H.K.); gurven@anth.ucsb. edu (M.Gur.)

One possibility for the maintenance of APOE-ε4 is that its harmful cardiovascular and neurodegenerative effects are largely restricted to older, post-reproductive ages in the "selection shadow" (8–10). Such an explanation is consistent with mutation accumulation theory, which underlies much of the literature on the evolution of senescence (11, 12). Applied to the APOE gene, mutation accumulation assumes no major fitness effects of APOE-ε4 versus of APOE-ε3 before reproductive cessation, with most of the cardiovas-APOE-ε3 before reproductive cessation, with most of the cardiovascular and cognitive effects occurring at late ages. An alternative view, relying on antagonistic pleiotropy, hypothesizes that the possible advantages of APOE-ε4 in high-pathogen settings may be in balance with later life costs (13, 14). In particular, in high-pathogen settings, APOE-e4 has favorable impacts on immune function and growth (15, 16), cognition (17, 10) growth (15, 16), cognition (17–19), and fertility (20–22) (Table 1). Demonstration of fitness benefits, especially those in early life, are consistent with APOE-ε4 persistence maintained by antagonistic pleiotropy (13).

Previous studies have suggested several mechanisms by which APOE-ε4 could impact survival and fertility, including faster growth and development (and thus earlier age at first reproduction), greater adiposity, and improved immune function. APOE-ε4 was initially recognized clinically in association with elevated cholesterol and cardiovascular disease (23). While higher lipids may increase cardiovascular disease risk, they also may be protective against some pathogens (24). For example, APOE-ε4 is associated with resistance to giardia (15, 18), spontaneous clearance of cryptosporidium (16), and resistance to hepatitis C (25) and plays other important immunomodulatory roles (26). A higher pathogen burden early in life is linked to slower growth rates, worse nutritional outcomes, and later reproduction (27). Children who are APOE-ε4 carriers living in low-income settlements in Brazil with high infection rates grow faster than non-APOE-ε4 carrier children (15, 18, 28). Overall, APOE-ε4 appears to be beneficial to phenotypic condition in

fertility cohort

Fertility (# births) High-pathogen Controlled No Study N Notes One APOE-E4/ Any APOE-ε4 vs. exposure fertility APOE-ΑΡΟΕ-ε4 ΑΡΟΕ-ε4 Νο ΑΡΟΕ-ε4 ε4 Ghana (low -0.2 fewer Fertility measured in Ν 197 7.52 7.42 6.39 Low pathogen) (20) children women over age 40 -0.03 fewer Ν 160 3.73 3.70 Italy (32) N/A Yes Postmenopausal cohort children -0.33 fewer Young cohort mean age Poland (34) Ν 118 1.01 N/A N/A Yes children 30 years -0.38 fewer Male cohort—all other Denmark (33) Ν 370 1.88 N/A 1.5 Yes studies female children Ghana 1.15 more Fertility measured in (hiah 40 7.53 8.35 11.95 Low children women over age 40 pathogen) (63) Afro-1.42 more Υ 57 6.79 Natural fertility 8.64 6.7 Mean age 39 Ecuadorians (21) children -0.03 fewer African-Cayapa (21) Υ 27 6.3 6.2 6.3 Natural fertility Mean age 39 children 0.23 more All age cohort (median Υ Tsimane (all ages) 795 7.83 7.99 9 Very low children age 47) **Tsimane** 0.53 more Completed **Natural** (completed 355 9.46 9.90 11.33

Table 1. A summary of previous studies on E4-fertility relationships in humans. The two rows in bold indicate the present study. N/A, not available.

several populations facing high parasite and pathogen loads; improved phenotypic condition could also have downstream benefits for earlier or more frequent reproduction. These potential benefits of the APOE-ε4 allele would not be evident in urban industrialized environments with low parasite or pathogen loads. In those contexts, only the negative impacts of the APOE-ε4 allele would be observed.

fertility)

In natural fertility populations, higher fertility can be achieved several ways, often referred to as "proximate determinants": earlier sexual maturity and age at first reproduction, shorter interbirth intervals (IBIs), and later age at last reproduction (29, 30). Mothers with higher adiposity or those with access to complementary feeding can have shorter IBIs, while IBIs are increased in the case of fetal loss (31). The use of contraceptives affects fertility for reasons unrelated to fecundity such that settings characterized by controlled fertility are unlikely to reveal fertility benefits of APOEε4. Several studies of urban, low-fertility populations showed no positive effect of APOE- $\varepsilon 4$ alleles on fertility (20, 32–34). However, the few studies conducted in natural fertility populations or high-fertility populations support fertility-related benefits of the APOE-ε4 allele (20, 21, 34), although inferences to date are limited by small sample size, a lack of attention to the proximate determinants of fertility, and limited assessment of APOE-ε4 in high-pathogen environments (Table 1).

Here, we test the functional role of the APOE-ε4 allele on several measures of reproductive success in a natural fertility population, the Tsimane of Bolivia. Tsimane forager-horticulturalists are an ideal population to test APOE-e4-fertility relationships, given their active subsistence lifestyle, high natural fertility and intensive on-demand breastfeeding, historical lack of access to effective birth control, and a relatively large sample size compared to previous studies. In addition to total fertility, our attention to ages of menarche, first birth, and interbirth intervals may provide insight into possible mechanisms underlying proposed APOE-ε4-fertility relationships.

fertility

RESULTS

children

Our sample includes 795 Tsimane women aged 13 to 90 (median age, 47.3 years old; SD, 15.8) (Table 2). Of these women, 80.0% are homozygous for the APOE-ε3 allele (ε3/ε3) and 18.5% heterozygous (ε3/ε4) and 1.5% homozygous for the APOE-ε4 allele (ε4/ ε4). The APOE-ε2 allele is not detected among the Tsimane population (35). In total, 20.0% of participants had at least one copy of APOE-ε4. The median fertility in this sample was 9.0 live births per woman (SD, 4.3); for women over the age of 45 with completed fertility, the median total fertility was 10.0 live births per woman (SD, 3.5).

In addition to total fertility, data on age at first reproduction, completed fertility, and age at last reproduction from detailed demographic interviews allowed calculation of the average IBI for a subset of Tsimane women with completed fertility (n = 355; Table 2). Anthropometric data were collected as a proxy for maternal condition. Because fertility is asymptotic (e.g., does not increase monotonically with age post-reproductively), 1/age was used for age adjustment. We used two types of statistical approaches: frequentist and Bayesian. Frequentist regression models with Poisson distributions were used to examine associations between APOE genotypes

	Full sample			ΑΡΟΕ-ε3/ΑΡΟΕ-ε3		ΑΡΟΕ-ε3/ΑΡΟΕ-ε4		ΑΡΟΕ-ε4/ΑΡΟΕ-ε4	
	n	Median	SD	Median	SD	Median	SD	Median	SD
Fertility	795	9.0	4.3	8.0	4.2	9.0	4.4	10.5	4.0
Age (years)	795	47.3	15.8	47.5	15.7	46.4	15.9	43.7	17.2
Age at first reproduction	392	17.9	2.9	18.0	3.0	17.3	2.7	14.6	3.2
Average interbirth interval	355	2.2	0.7	2.2	0.7	2.0	0.5	2.2	0.0
Age at last reproduction	505	40.4	4.5	40.5	4.6	40.0	4.4	41.4	5.5
Age of menopause	235	49.0	4.5	50.0	4.5	48.0	4.2	50.0	3.2
Fetal loss	734	0.0	1.3	1.0	1.3	0.0	1.1	0.0	1.4
Age of menarche	680	13.0	0.9	13.0	0.9	13.0	1.0	14.0	1.0
Height (cm)	795	150.0	4.8	150.0	4.9	150.6	4.7	150.1	6.4
Weight (kg)	795	53.3	10.6	52.9	10.4	55.5	10.9	53.5	10.4
BMI (kg/m ²)	795	23.3	4.1	23.2	4.0	24.2	4.3	23.4	3.9

and fertility. APOE genotypes were modeled both as a binary (no APOE-ε4 versus at least one APOE-ε4 allele) and as total APOE-ε4 copies (0, 1, 2). A second confirmatory analysis was conducted with Bayesian modeling. This latter approach uses a Gaussian process to model the probability of birth over the life course, to detect the timing of fertility effects of APOE-ε4. The results were consistent between modeling approaches.

APOE-E4 and phenotypic condition

Women with at least one copy of the *APOE*-ε4 allele trended toward being 1.8 kg heavier than women without the APOE-ε4 allele [95% confidence interval (CI), 0.0 to 3.6; P = 0.054], controlling for age. APOE-ε4 carriers were also more likely to be overweight or obese [body mass index (BMI) $\geq 25 \text{ kg/m}^2$] [odds ratio (OR), 1.6; P =0.015; 95% CI, 1.1 to 2.2], controlling for age.

APOE-E4 and fertility

Controlling for 1/age and BMI, Tsimane women with at least one copy of the APOE-ε4 allele had 0.5 more children at the median age of 47.3 than those who were homozygous for APOE- ε 3 (P = 0.033; 95% CI, 0.3 to 0.7; table S1). When heterozygous ($\varepsilon 3/\varepsilon 4$) and homozygous (ε4/ε4) APOE-ε4 genotypes were analyzed separately, individuals with one copy of APOE-ε4 trended toward 0.4 more children (P = 0.084; 95% CI, 0.2 to 0.6; table S2), and those with two copiestrended toward 1.4 more children (table S1; P = 0.053; 95% CI, 0.1 to 2.8) compared to APOE-ε3 homozygotes (Fig. 1A).

Similarly, confirmatory Bayesian models found that Tsimane woman of average BMI with at least one copy of the APOE-ε4 allele had approximately 0.3 more children than women homozygous for the APOE-ε3 allele, by age 47.3 years (95% CI, -0.18 to 76). Comparing women of each genotype, individuals with two copies of the APOE-ε4 allele had 2.2 more children (95% CI, 0.66 to 3.71) than those without an APOE-ε4 allele, while women with one copy had 0.14 more children (95% CI, -0.30 to 0.60) than those without an *APOE-ε4* allele. While these effects on cumulative births become evident by the second to third decade of life (Fig. 1B), differences in the annual probability of birth are evident even earlier (fig. S2).

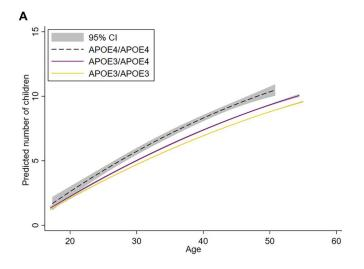
Women in this sample self-reported between 0 and 10 miscarriages or stillbirths (mean, 0.9; 95% CI, 0.8 to 1.0) (see the Supplementary Materials for further details). Controlling for 1/age and BMI, women with at least one copy of the APOE-ε4 allele were less likely to experience self-reported fetal loss (OR, 0.6; P =0.013; 95% CI, 0.4 to 0.9; fig. S3). Zero-inflated Poisson models controlling for 1/age and BMI show that APOE-E4 is associated with a lower probability of self-reported fetal loss [incidence rate ratio (IRR), 0.7; P = 0.009; 95% CI, 0.2 to 1.2; fig. S3], but not with the number of fetal losses for those who experienced loss. The probability of self-reported fetal loss increases with age among the Tsimane (36), and so additional analyses were conducted for women with completed fertility. Consistent with the analysis focusing on the fuller sample, post-reproductive age women with the APOE-ε4 allele were less likely to have reported fetal loss earlier in life (OR, 0.5; P = 0.010; 95% CI, 0.3 to 0.9; IRR, 0.8; P = 0.008; 95% CI, 0.2 to 1.4).

APOE-ε4 and proximate determinants of fertility

Women with at least one APOE-ε4 allele had a 10.3% shorter IBI (mean, 0.24 years; P = 0.013; 95% CI, 0.05 to 0.4 years shorter), controlling for 1/age and BMI (Fig. 2B). When heterozygous (ε3/ε4) and homozygous (\$\varepsilon 4/\varepsilon 4) APOE-\$\varepsilon 4\$ carriers were analyzed separately, having one copy of the APOE-ε4 allele was associated with a 10.4% reduction in IBI (mean, 0.24 years shorter; P = 0.014; 95% CI, 0.0 to 0.4 years shorter), while having two copies of the APOE-ε4 allele was associated with a 6.9% reduction in IBI (mean, 0.2 years shorter; P = 0.741; 95% CI, 1.1 to 0.8 years longer).

Bayesian models produced similar results for IBI. Women with at least one copy of the APOE-ε4 allele had a 10.3% shorter IBI (0.24 years shorter; 95% CI, 0.05 to 0.42 years), controlling for BMI. Having one copy of the *APOE-ε4* allele was associated with a reduction in IBI of 0.23 years (95% CI, 0.05 to 0.41 years) compared with ε3/ε3 women, while having two copies of the APOE-ε4 allele was associated with a reduction in IBI of 0.46 years (95% CI, -0.28 to 1.2 years).

Age at first reproduction was 0.8 years earlier (P = 0.029; 95% CI, 0.1 to 1.5 years earlier; Fig. 2C) for women with at least one copy of



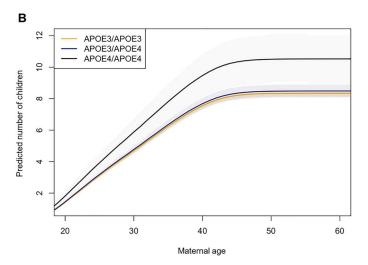


Fig. 1. Associations between APOE genotype and fertility in 795 Tsimane women aged 13 to 90. (A) Based on Poisson regressions. (B) Based on Bayesian linear regression.

the APOE-ε4 allele, controlling for 1/age and BMI. When heterozygous (ε3/ε4) and homozygous (ε4/ε4) APOE-ε4 carriers were analyzed separately, one copy of the APOE-ε4 allele was associated with a 0.7-year earlier age at first reproduction (P = 0.059; 95% CI, 0.0 to 1.5 years earlier), while two copies were associated with a 2.1-year earlier reproductive debut (P = 0.100; 95% CI, 4.7 years earlier to 0.4 years later). There was no association between APOE-ε4 status and age at last reproduction (P = 0.924).

Bayesian models also confirm an earlier age at first reproduction for women with at least one copy of the APOE-ε4 allele, approximately 0.79 years earlier (95% CI, 0.17 to 1.45 years earlier), controlling for BMI. Comparing homozygous (\$\epsilon 4/\epsilon 4) and heterozygous (ε3/ε4) carriers of the APOE-ε4 allele with APOE-ε3 homozygotes, one copy of the allele was associated with an age at first reproduction 0.65 years earlier (95% CI, -0.04 to 1.29 years earlier) and two copies of the allele were associated with an age of reproduction 4.0 years earlier (95% CI, 2.40 to 5.62 years earlier).

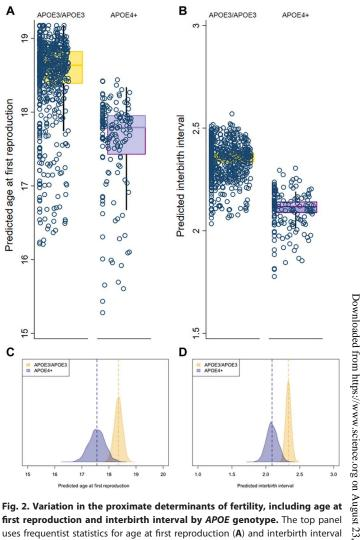


Fig. 2. Variation in the proximate determinants of fertility, including age at first reproduction and interbirth interval by APOE genotype. The top panel uses frequentist statistics for age at first reproduction (A) and interbirth interval (B), while the bottom panel represents the Bayesian results for age at first reproduction (C) and interbirth interval (D).

APOE-E4, menarche, and reproductive span

While women with at least one copy of the *APOE*-ε4 allele had an earlier age at first reproduction, there was no association between APOE-ε4 status and self-reported age at menarche (P = 0.292), controlling for age and BMI. Age at menarche (P = 0.221) was not associated with total fertility. Reproductive span was calculated by subtracting age at last reproduction from age at first reproduction, and was not associated with APOE-E4.

DISCUSSION

In this relatively large sample of women living in a subsistence environment, women with at least one copy of APOE-ε4 exhibited higher fertility than APOE-ε3 homozygotes. On average, Tsimane women with at least one APOE-ε4 allele had 0.3 to 0.5 more children than $\varepsilon 3/\varepsilon 3$ carriers, while those with two APOE- $\varepsilon 4$ alleles gave birth to 1.4 to 2.1 more children than ε3/ε3 carriers. APOE-ε4 was associated with earlier reproduction and having shorter IBIs than women who are homozygous for APOE-ε3. Not only did carriers of APOE- $\epsilon 4$ begin reproducing earlier, but they also weighed more and had greater BMI, consistent with both increased maternal condition affecting fertility. Previous studies have shown a positive association between APOE- $\epsilon 4$ and growth in children (15). While higher BMI is generally considered unhealthy at the higher range in industrialized populations, higher BMI may be advantageous for supporting reproduction in subsistence populations like the Tsimane with minimal obesity.

The sizable and dose-dependent effects of the presence of APOEε4 on Tsimane fertility are similar, though slightly smaller than those reported in rural Ghana (20). In that study, Ghanaian women with one copy of APOE- $\varepsilon 4$ bore an additional 1.02 children, while those with two copies had 3.47 more children than noncarriers (20). Similarly, a separate study with a small number of Afro-Ecuadorian women (n = 57, 27 with an APOE- $\varepsilon 4$ allele) and Cayapa women (n = 27, 14 with an APOE- $\varepsilon 4$ allele) also found that women with one copy of the APOE-ε4 allele had an age-adjusted 2.2 more children than homozygous APOE-ε3 women (21) (Table 1). While our results show slightly smaller effects of APOE-ε4 on fertility, the sample size in previous studies in high-pathogen environments were relatively small (ranging from 27 to 57 individuals). These populations vary in age, marital practices, and parasite and pathogen load, and so we are unable to separate causal differences due to these factors. Thus, the studies to date across multiple low-contracepting and high-pathogen populations all show similar effects, suggesting that in high-pathogen natural fertility contexts, the APOE-ε4 allele may lead to higher fertility. While the sample sizes for homozygotic APOE-ε4 individuals are small in all three studies, two of three studies report gene dose-dependent effects. In contrast, the fertility effects of the APOE-ε4 allele appear to be diminished in low pathogen settings, particularly those with access to contraceptives in urban environments (20, 21, 32–34) (Table 1).

In natural fertility populations, two of the critical proximate determinants of lifetime fertility are age at first birth and IBIs. The length of the IBI is based on a mix of factors, including fecund waiting time to conception, lactational amenorrhea, and recovery time following fetal loss (30). Among the Tsimane, breastfeeding is ubiquitous, but complementary foods are often introduced at a relatively early age (~4 months), with weaning complete by 27 months (37). Here, we found that Tsimane women with at least one *APOE*-ε4 allele start reproducing at earlier ages, in more rapid succession. While *APOE*-ε4 is generally thought to be detrimental in urban European contexts due to high blood lipid levels, increased cardiovascular disease risk, and higher rates of dementia (26, 38, 39), the Tsimane generally have low levels of lipids, cardiovascular disease, and dementia (40, 41).

APOE-ε4 carriers may be better able to clear infections in both humans and experimental rodent models (15, 16, 28, 42). Minimizing parasites and infectious pathogens reduces energetic constraints for child growth and thus earlier age at first reproduction, and could lead to positive energy balance, which is critical for resuming ovulation following lactational amenorrhea (43). Normally, earlier age at first birth should trade off against adult height; energy spent on growth cannot be spent on reproduction, and vice versa. However, potentially lower parasite load and higher BMI in APOE-ε4 carriers may ease energetic constraints, allowing women to grow rapidly, and to give birth at an earlier age, and at a faster rate, than their noncarrier peers. While the median BMI in these women is 23.3 kg/m², it should be noted that BMI is overestimated for short-

statured, lean individuals (44). There has been increasing access to market goods over the last two decades (especially sugar and cooking oil); the use of these is low and was likely very low for post-reproductive women; for example, in 2010, only 26.2% of families reported buying cooking oil in the last month (45).

While there was no impact of APOE- $\varepsilon 4$ status on reported age at menarche, it should be noted that there is a period of adolescent subfecundity following menarche (43); thus, the reproductive benefits of APOE- $\varepsilon 4$ may only be fully realized once the reproductive system is matured, and the individual has entered into a reproductive union. It is also possible that middle-aged and post-reproductive women may not accurately remember the timing of menarche. Similarly, the self-reported age at last menses could also be less accurate, particularly given that the transition to menopause is a multiyear process (46). Further, there is no cultural discourse around menopause, nor a Tsimane word for menopause, which makes self-reported age at the final menstrual period extremely difficult to assess, and most women were not able to self-report their exact age at menopause. As such, we could not assess associations between APOE- $\varepsilon 4$ and age at menopause.

Natural selection works on thin margins—a single allele resulting in a large increase in fertility would quickly reach fixation, yet in this population the APOE-ε4 allele appears to be in Hardy-Weinberg equilibrium (table S3), with about 20% of individuals carrying the allele and 1.5% being homozygous. This raises the question of what kinds of balancing forces may be responsible for this frequency. First, these fertility effects may be most evident during periods of rapid population growth, much like the Tsimane are currently experiencing. Throughout most of human history as hunter-gatherers, there was relatively low population growth due to high mortality, periodic catastrophes, and energy limitations affecting fertility (47); with small-scale horticulture, including rice introduced by the Jesuits, the Tsimane have access to high-quality weaning foods, increasing market access, and face relatively low (compared to the human past) mortality. The Tsimane also experience higher parasite and pathogen loads then either urban industrial settings or hunter-gatherer populations, and thus, the fertility effects may be more evident in this population due to more extreme immunological stressors (48–50). Thus, it may be that the APOE-ε4 allele would have had much less of an impact on reproductive success when total fertility was low, but with a total fertility rate of ~9 among the Tsimane, the effect on fertility becomes substantial. A second possibility is that there are pleiotropic effects of the *APOE-ε4* allele, resulting in higher rates of early life mortality. Similar to Mostafavi et al. (51), we find that a smaller proportion of Tsimane women have the APOE-\varepsilon 4 allele at later ages (see fig. S4). Another potential possibility would be to examine hypothesized negative effects on male fertility (52). Finally, the negative impacts of the APOE-ε4 allele at older ages may have played an important role in its selection. We have documented that older age individuals play an important role in subsidizing the food supply of children and grandchildren, both among the Tsimane and other subsistence populations (53, 54). This raises the intriguing possibility that the evolution of the APOE-ε3 allele may be related to brain expansion and the maintenance of cognitive abilities and subsistence productivity in old age. These possibilities are not mutually exclusive and will be examined in future studies.

Few studies have addressed apolipoprotein isoforms and reproduction. While the APOE- $\epsilon 2$ isoform has not been detected among

the Tsimane (35), it is possible that the longer life span noted among APOE-ε2 carriers in some populations (55) may contribute to reproductive success via indirect reproduction (inclusive fitness; e.g., providing resources to support the fertility of their children) at later ages. The lower risk of cognitive decline in APOE-ε2 and APOE-ε3 carriers suggests a testable hypothesis that older individuals could support the fertility of their descendants. Given that multigenerational resource flows are common in subsistence populations, increased investment in descendent kin due to later survival of APOE-ε2 carriers (53, 54) could potentially have offset the higher fertility of APOE-E4 carriers. Other populations living under high infectious load should be evaluated for direct association of APOE-ε2 with fecundity. In any case, comprehensive evaluation of how antagonistic pleiotropy might affect APOE allelic distributions will require a greater understanding of fitness-relevant costs and benefits at different ages, and across different environments. It is also a possibility that balancing selection has maintained the APOE-ε4 given potential immune or lipid benefits of the allele in a high-pathogen environment (26).

As the vast majority of human evolutionary history occurred in small-scale hunter-gatherer populations with relatively high fertility and mortality, there may be a mismatch between the costs and benefits of particular genetic profiles in ancestral environments versus food-rich, sedentary, post-industrialized populations. It is a core tenet of evolutionary medicine that these evolutionary mismatches contribute to the growing incidence of chronic diseases of aging seen today (48, 56). While no extant subsistence population is a perfect exemplar of the human past, most biomedical research is conducted in urban environments that are highly divergent from most of human existence. Studies in industrial urban populations find largely detrimental effects of APOE-ε4 on cardiovascular and neurodegenerative conditions in aged individuals. However, despite more rapid and severe neural degeneration with age, APOE-ε4 carriers show little evidence of detrimental effects before old age (57, 58), and thus, if women with the *APOE-ε4* are reproducing more at earlier ages, this could underscore the potential for APOE-ε4 maintenance through antagonistic pleiotropy. The few studies conducted in high-pathogen natural fertility settings are concordant with the benefits of APOE-E4 on various systems, including faster growth, pathogen resistance, and higher reproductive success. Other studies in natural fertility populations of putatively "deleterious" alleles have also reported fertility benefits; for example, the BRCA1/2 allele is associated with a similar effect size (approximately two additional children) on fertility in U.S. women pre-1930 (59). Overall, this growing body of literature suggests a need for targeted studies in populations living in higher fertility environments more similar to those in which humans evolved, to assess the biological fitness-relevant consequences of common "deleterious" alleles. Potential links between such alleles and fertility could explain why some alleles persist today despite negative health outcomes in industrial populations.

METHODS

The Tsimane are a population of ~17,000 forager-horticulturalists living in over 90 villages throughout the Bolivian Amazon lowlands. The Tsimane Health and Life History Project (THLHP) has been collecting longitudinal demographic and biomedical data since 2002 (60). A mobile medical team with trained anthropologists

conducts biomedical surveillance, including biomarker collection (49), and reproductive histories (61–63). At the time of study, all fertility data reflect natural fertility, i.e., breastfeeding on demand, absence of effective contraception, and no visible regulation of parity. A previous study also confirms no secular changes in agespecific fertility among the cohorts represented in the sample (62).

Ethics

Informed consent was collected at three levels: by the individual, by the community, and by the Tsimane Gran Consejo (Tsimane governing body). All study protocols were approved by the Institutional Review Boards of the University of New Mexico (#07-157) and the University of California Santa Barbara (#3-21-0652).

Sample

Our sample includes 795 Tsimane women aged 13 to 90 (median age, 47.3 years old; SD, 15.6) who had *APOE* genotyped and demographic data collection. See fig. S1 for STROBE diagram.

Genotyping

Whole blood was frozen in liquid nitrogen before transfer on dry ice to the University of California Santa Barbara [see (26) for additional details]. DNA was extracted by using standard protocols. Determination of the $APOE-\varepsilon 2/\varepsilon 3/\varepsilon 4$ alleles in the Tsimane was derived from genotypes of two single-nucleotide polymorphisms: rs429358 and rs7412. Genotyping was performed using the TaqMan Allelic Discrimination system (Thermo Fisher Scientific, Carlsbad, CA, USA). Note that the $APOE-\varepsilon 2$ allele is not detected among the Tsimane population (35).

Reproductive histories

During routine yearly health screening from 2002 to 2022, women are asked in the Tsimane language about the total number of live births they have ever had, live births since their last health screening, the total number of pregnancies, and pregnancies since their last screening. Women are also asked when they underwent menarche, and the date of their last menstrual cycle, which is used to back-calculate if that woman was menopausal if she had not had a menstrual cycle for 1 year (there is no word in the Tsimane language for menopause). Additionally, a subset of women (n = 679) had detailed reproductive histories first collected in 2002-2005, which have been updated over the last two decades during medical surveillance from 2002 to 2022 (61, 64). A combination of methods developed in other populations (65, 66) was used to assign ages to mothers and offspring, including written records, dated events, family age lists, photo comparisons of people with known ages, and triangulating ages with independent interviews of kin (64). The Tsimane have no taboos about talking about the dead or fetal loss (see the Supplementary Materials). That said, early fetal loss is likely to be underdetected and underreported, especially in the first trimester (see limitations in the Supplementary Materials) (36). Total number of births from annual screenings and from reproductive histories are highly correlated in post-reproductive women ($R^2 = 0.922$; P <0.0001), and a Bland-Altman plot shows no directional bias.

We excluded any observations of women whose first birth was reported to have occurred after age 30 years, since it is possible that they experienced extenuating reproductive circumstances (e.g., secondary sterility and infertility), or there may have been errors in age determination. Our inclusion criteria include 95% of all births according to other studies of Tsimane fertility (61–63).

Age at menarche was self-reported, and there was some level of missingness for women who did not remember age at menarche (14.6%). All anthropometric measurements (height, weight, and BMI) were collected at the same visit when reproductive questionnaires were performed, and a limitation of this study is the lack of mid-life anthropometrics for post-reproductive women.

Anthropometrics

Height was collected by a physician using a SECA 213 portable stadiometer, and weight was captured with a Tanita BC-1500 scale.

Statistical methods

All frequentist models were run in STATA 17.0, and all Bayesian models were fit using R (version 4.0.3) and the probabilistic programming language Stan (version 2.21.2). Poisson regression models examined associations between total fertility and APOE genotype, controlling for 1/age, and BMI. The 1/age variable was selected as it reaches an asymptote that better approximates reproductive cessation at menopause than linear age, log age, or quadratic age terms; it should be noted that results are robust to all age transformations. Linear regressions examined associations between APOE genotype and proximate determinants of fertility (IBI, age at first reproduction, age at last reproduction), as well as associations between APOE genotype and anthropometrics. It should be noted that the main results (fertility, age at first reproduction, and IBI) were robust regardless of which anthropometric control variables were included for maternal condition (height, weight, BMI). Exploratory associations between APOE genotype and fetal loss were examined both with a logistic regression (binary variable for any fetal loss) and with a zero-inflated Poisson model (see the Supplementary Materials).

A confirmatory Bayesian approach uses a Gaussian process to model the probability of birth over the life course. This approach also pools information about fertility probabilities with a Gaussian decay term by "distance" between ages, which provides a robustness check against age uncertainties and sample size differences. We assessed convergence using the R-hat convergence diagnostic, estimate of autocorrelation-adjusted number of samples, and visual inspections of the trace plots of chains for all parameters. We plot posterior predictions showing resulting 95% compatibility intervals.

Supplementary Materials

This PDF file includes: Figs. S1 to S4 Tables S1 to S3 References

REFERENCES AND NOTES

- M. S. Beeri, M. Rapp, J. M. Silverman, J. Schmeidler, H. T. Grossman, J. T. Fallon, D. P. Purohit, D. P. Perl, A. Siddiqui, G. Lesser, C. Rosendorff, V. Haroutunian, Coronary artery disease is associated with Alzheimer disease neuropathology in *APOE*4 carriers. *Neurology* 66, 1399–1404 (2006).
- G. W. Small, L. M. Ercoli, D. H. S. Silverman, S. C. Huang, S. Komo, S. Y. Bookheimer, H. Lavretsky, K. Miller, P. Siddarth, N. L. Rasgon, J. C. Mazziotta, S. Saxena, H. M. Wu, M. S. Mega, J. L. Cummings, A. M. Saunders, M. A. Pericak-Vance, A. D. Roses, J. R. Barrio, M. E. Phelps, Cerebral metabolic and cognitive decline in persons at genetic risk for Alzheimer's disease. *Proc. Natl. Acad. Sci. U.S.A.* 97, 6037–6042 (2000).

- M. Cacciottolo, A. Christensen, A. Moser, J. Liu, C. J. Pike, C. Smith, M. LaDu, P. M. Sullivan, T. E. Morgan, E. Dolzhenko, A. Charidimou, L. O. Wahlund, M. K. Wiberg, S. Shams, G. C. Chiang; Alzheimer's Disease Neuroimaging Initiative, C. E. Finch, The APOE4 allele shows opposite sex bias in microbleeds and Alzheimer's disease of humans and mice. Neurobiol. Aging 37, 47–57 (2016).
- Alzheimer's Association, 2021 Alzheimer's disease facts and figures. Alzheimers Dement. 17, 327–406 (2021).
- H. N. Yassine, C. E. Finch, APOE alleles and diet in brain aging and Alzheimer's disease. Front. Aging Neurosci. 12, 150 (2020).
- A. Suchy-Dicey, B. Howard, W. T. Longstreth Jr., E. M. Reiman, D. Buchwald, APOE genotype, hippocampus, and cognitive markers of Alzheimer's disease in American Indians: Data from the strong heart study. Alzheimers Dement. 18, 2518–2526 (2022).
- D. T. A. Eisenberg, C. W. Kuzawa, M. G. Hayes, Worldwide allele frequencies of the human apolipoprotein E gene: Climate, local adaptations, and evolutionary history. *Am. J. Phys. Anthropol.* 143, 100–111 (2010).
- M. Fox, 'Evolutionary medicine' perspectives on Alzheimer's disease: Review and new directions. Ageing Res. Rev. 47, 140–148 (2018).
- D. Iacono, G. C. Feltis, Impact of Apolipoprotein E gene polymorphism during normal and pathological conditions of the brain across the lifespan. Aging 11, 787–816 (2019).
- S. M. Fullerton, A. G. Clark, K. M. Weiss, D. A. Nickerson, S. L. Taylor, J. H. Stengård, V. Salomaa, E. Vartiainen, M. Perola, E. Boerwinkle, C. F. Sing, Apolipoprotein E variation at the sequence haplotype level: Implications for the origin and maintenance of a major human polymorphism. Am. J. Human Genet. 67, 881–900 (2000).
- 11. P. B. Medawar, An Unsolved Problem of Biology (H. K. Lewis, 1952).
- B. Charlesworth, Evolution in Age-Structured Populations (Cambridge Univ. Press, 1994), vol. 2.
- G. C. Williams, Pleiotropy, natural selection, and the evolution of senescence. Evolution 11, 398–411 (1957).
- S. G. Byars, K. Voskarides, Antagonistic pleiotropy in human disease. J. Mol. Evol. 88, 12–25 (2020).
- R. B. Oriá, P. D. Patrick, J. A. Blackman, A. A. M. Lima, R. L. Guerrant, Role of apolipoprotein E4 in protecting children against early childhood diarrhea outcomes and implications for later development. *Med. Hypotheses* 68, 1099–1107 (2007).
- O. G. R. Azevedo, D. T. Bolick, J. K. Roche, R. F. Pinkerton, A. A. M. Lima, M. P. Vitek, C. A. Warren, R. B. Oriá, R. L. Guerrant, Apolipoprotein E plays a key role against cryptosporidial infection in transgenic undernourished mice. PLOS ONE 9, e89562 (2014).
- B. C. Trumble, J. Stieglitz, A. D. Blackwell, H. Allayee, B. Beheim, C. E. Finch, M. Gurven, H. Kaplan, Apolipoprotein E4 is associated with improved cognitive function in Amazonian forager-horticulturalists with a high parasite burden. FASEB J. 31, 1508–1515 (2017).
- R. B. Oriá, P. D. Patrick, H. Zhang, B. Lorntz, C. M. de Castro Costa, G. A. C. Brito, L. J. Barrett, A. A. M. Lima, R. L. Guerrant, APOE4 protects the cognitive development in children with heavy diarrhea burdens in Northeast Brazil. Pediatr. Res. 57, 310–316 (2005).
- C. Zhao, K. Strobino, Y. P. Moon, Y. K. Cheung, R. L. Sacco, Y. Stern, M. S. V. Elkind, APOE ε4
 modifies the relationship between infectious burden and poor cognition. Neurol. Genet. 6,
 e462 (2020).
- E. van Exel, J. J. E. Koopman, D. . Bodegom, J. J. Meij, P. . Knijff, J. B. Ziem, C. E. Finch, R. G. J. Westendorp, Effect of APOE ε4 allele on survival and fertility in an adverse environment. PLOS ONE 12, e0179497 (2017).
- R. Corbo, L. Ulizzi, R. Scacchi, C. Martinez-Labarga, G. De Stefano, Apolipoprotein E polymorphism and fertility: A study in pre-industrial populations. *Mol. Hum. Reprod.* 10, 617–620 (2004).
- R. B. Oriá, J. Z. de Almeida, C. N. Moreira, R. L. Guerrant, J. R. Figueiredo, Apolipoprotein E effects on mammalian ovarian steroidogenesis and human fertility. *Trends Endocrinol. Metab.* 31, 872–883 (2020).
- C. F. Sing, J. Davignon, Role of the apolipoprotein E polymorphism in determining normal plasma lipid and lipoprotein variation. Am. J. Hum. Genet. 37, 268–285 (1985).
- C. E. Finch, T. E. Morgan, Systemic inflammation, infection, APOE alleles, and Alzheimer disease: A position paper. Curr. Alzheimer Res. 4, 185–189 (2007).
- T. Mueller, J. Fischer, R. Gessner, J. Rosendahl, S. Böhm, F. van Bömmel, V. Knop, C. Sarrazin, H. Witt, A. M. Marques, P. Kovacs, D. Schleinitz, M. Stumvoll, M. Blüher, P. Bugert, E. Schott, T. Berg, Apolipoprotein E allele frequencies in chronic and self-limited hepatitis C suggest a protective effect of APOE 4 in the course of hepatitis C virus infection. Liver Int. 36, 1267–1274 (2016).
- A. R. Garcia, C. Finch, M. Gatz, T. Kraft, D. E. Rodriguez, D. Cummings, M. Charifson, K. Buetow, B. A. Beheim, H. Allayee, G. S. Thomas, J. Stieglitz, M. D. Gurven, H. Kaplan, B. C. Trumble, APOE4 is associated with elevated blood lipids and lower levels of innate immune biomarkers in a tropical Amerindian subsistence population. Elife 10, e68231 (2021).

SCIENCE ADVANCES | RESEARCH ARTICLE

- S. S. Urlacher, P. T. Ellison, L. S. Sugiyama, H. Pontzer, G. Eick, M. A. Liebert, T. J. Cepon-Robins, T. E. Gildner, J. J. Snodgrass, Tradeoffs between immune function and childhood growth among Amazonian forager-horticulturalists. *Proc. Natl. Acad. Sci. U.S.A.* 115, E3914–E3921 (2018).
- R. B. Oriá, P. D. Patrick, M. O. B. Oriá, B. Lorntz, M. R. Thompson, O. G. R. Azevedo, R. N. B. Lobo, R. F. Pinkerton, R. L. Guerrant, A. A. M. Lima, APOE polymorphisms and diarrheal outcomes in Brazilian shanty town children. Braz. J. Med. Biol. Res. 43, 249–256 (2010).
- J. Bongaarts, A framework for analyzing the proximate determinants of fertility. Popul. Dev. Rev. 4, 105–132 (1978).
- J. W. Wood, Dynamics of Human Reproduction: Biology, Biometry, Demography. (Routledge, 1994).
- 31. C. Valeggia, P. T. Ellison, Interactions between metabolic and reproductive functions in the resumption of postpartum fecundity. *Am. J. Hum. Biol.* **21**, 559–566 (2009).
- R. M. Corbo, R. Scacchi, M. Cresta, Differential reproductive efficiency associated with common apolipoprotein E alleles in postreproductive-aged subjects. Fertil. Steril. 81, 104–107 (2004).
- L. U. Gerdes, C. Gerdes, P. S. Hansen, I. C. Klausen, O. Færgeman, Are men carrying the apolipoprotein ε4-or ε2 allele less fertile than ε3ε3 genotypes? *Hum. Genet.* 98, 239–242 (1996)
- G. Jasienska, P. T. Ellison, A. Galbarczyk, M. Jasienski, M. Kalemba-Drozdz, M. Kapiszewska, I. Nenko, I. Thune, A. Ziomkiewicz, Apolipoprotein E (APOE) polymorphism is related to differences in potential fertility in women: A case of antagonistic pleiotropy? Proc. R. Soc. B Biol. Sci. 282, 20142395 (2015).
- S. Vasunilashorn, C. E. Finch, E. M. Crimmins, S. A. Vikman, J. Stieglitz, M. Gurven, H. Kaplan, H. Allayee, Inflammatory gene variants in the Tsimane, an indigenous Bolivian population with a high infectious load. *Biodemography Soc. Biol.* 57, 33–52 (2011).
- M. Gurven, Infant and fetal mortality among a high fertility and mortality population in the Bolivian Amazon. Soc. Sci. Med. 75. 2493–2502 (2012).
- M. A. Martin, G. Garcia, H. S. Kaplan, M. D. Gurven, Conflict or congruence? Maternal and infant-centric factors associated with shorter exclusive breastfeeding durations among the Tsimane. Soc. Sci. Med. 170. 9–17 (2016).
- J. Heeren, T. Grewal, A. Laatsch, N. Becker, F. Rinninger, K. A. Rye, U. Beisiegel, Impaired recycling of apolipoprotein E4 is associated with intracellular cholesterol accumulation. *J. Biol. Chem.* 279, 55483–55492 (2004).
- Y. Kesäniemi, C. Ehnholm, T. A. Miettinen, Intestinal cholesterol absorption efficiency in man is related to apoprotein E phenotype. J. Clin. Invest. 80, 578–581 (1987).
- H. Kaplan, R. C. Thompson, B. C. Trumble, L. S. Wann, A. H. Allam, B. Beheim, B. Frohlich, M. L. Sutherland, J. D. Sutherland, J. Stieglitz, D. E. Rodriguez, D. E. Michalik, C. J. Rowan, G. P. Lombardi, R. Bedi, A. R. Garcia, J. K. Min, J. Narula, C. E. Finch, M. Gurven, G. S. Thomas, Coronary atherosclerosis in indigenous South American Tsimane: A cross-sectional cohort study. *Lancet* 389, 1730–1739 (2017).
- M. Gatz, W. J. Mack, H. C. Chui, E. M. Law, G. Barisano, M. L. Sutherland, J. D. Sutherland, D. E. Rodriguez, R. Q. Gutierrez, J. C. Adrian, J. B. Cuata, A. R. Borenstein, E. E. Walters, A. Irimia, C. J. Rowan, L. S. Wann, A. H. Allam, R. C. Thompson, M. I. Miyamoto, D. E. Michalik, D. K. Cummings, E. Seabright, A. R. Garcia, P. L. Hooper, T. S. Kraft, C. E. Finch, G. S. Thomas, J. Stieglitz, B. C. Trumble, M. D. Gurven, H. Kaplan, Prevalence of dementia and mild cognitive impairment in indigenous Bolivian forager-horticulturalists. *Alzheimer's Dement*.
 19, 44–55 (2023).
- R. D. Moir, R. Lathe, R. E. Tanzi, The antimicrobial protection hypothesis of Alzheimer's disease. Alzheimers Dement. 14, 1602–1614 (2018).
- G. Jasienska, R. G. Bribiescas, A.-S. Furberg, S. Helle, A. Núñez-de la Mora, Human reproduction and health: An evolutionary perspective. *Lancet* 390, 510–520 (2017).
- M. Van Haute, E. Rondilla II, J. L. Vitug, K. D. Batin, R. E. Abrugar, F. Quitoriano, K. D. Merced, T. Maaño, J. Higa, J. G. Almoro, D. Ternida, J. T. Cabrera, Assessment of a proposed BMI formula in predicting body fat percentage among Filipino young adults. Sci. Rep. 10, 21988 (2020).
- T. S. Kraft, J. Stieglitz, B. C. Trumble, M. Martin, H. Kaplan, M. Gurven, Nutrition transition in 2 lowland Bolivian subsistence populations. Am. J. Clin. Nutr. 108, 1183–1195 (2018).
- K. A. O'Connor, R. Ferrell, E. Brindle, B. Trumble, J. Shofer, D. J. Holman, M. Weinstein, Progesterone and ovulation across stages of the transition to menopause. *Menopause* 16, 1178–1187 (2009).
- M. D. Gurven, R. J. Davison, Periodic catastrophes over human evolutionary history are necessary to explain the forager population paradox. *Proc. Natl. Acad. Sci. U.S.A.* 116, 12758–12766 (2019).
- 48. B. C. Trumble, C. E. Finch, The exposome in human evolution: From dust to diesel. *Q. Rev. Biol.* **94**, 333–394 (2019).

- A. D. Blackwell, B. C. Trumble, I. M. Suarez, J. Stieglitz, B. Beheim, J. J. Snodgrass, H. Kaplan, M. Gurven, Immune function in Amazonian horticulturalists. *Ann. Hum. Biol.* 43, 382–396 (2016)
- A. J. Lea, A. Garcia, J. Arevalo, J. F. Ayroles, K. Buetow, S. W. Cole, D. Eid Rodriguez, M. Gutierrez, H. M. Highland, P. L. Hooper, A. Justice, T. Kraft, K. E. North, J. Stieglitz, H. Kaplan, B. C. Trumble, M. D. Gurven, Natural selection of immune and metabolic genes associated with health in two lowland Bolivian populations. *Proc. Natl. Acad. Sci. U.S.A.* 120, e2207544120 (2023).
- H. Mostafavi, T. Berisa, F. R. Day, J. R. B. Perry, M. Przeworski, J. K. Pickrell, Identifying genetic variants that affect viability in large cohorts. *PLOS Biol.* 15, e2002458 (2017).
- M. Kacperczyk, A. Kmieciak, E. M. Kratz, The role of APOE expression and variability of its glycosylation in human reproductive health in the light of current information. Int. J. Mol. Sci. 22, 7197 (2021).
- P. L. Hooper, M. Gurven, J. Winking, H. S. Kaplan, Inclusive fitness and differential productivity across the life course determine intergenerational transfers in a small-scale human society. *Proc. R. Soc. B Biol. Sci.* 282, 20142808 (2015).
- R. Davison, M. Gurven, The importance of elders: Extending Hamilton's force of selection to include intergenerational transfers. *Proc. Natl. Acad. Sci. U.S.A.* 119, e2200073119 (2022).
- M. Shinohara, T. Kanekiyo, M. Tachibana, A. Kurti, M. Shinohara, Y. Fu, J. Zhao, X. Han, P. M. Sullivan, G. W. Rebeck, J. D. Fryer, M. G. Heckman, G. Bu, APOE2 is associated with longevity independent of Alzheimer's disease. eLife 9, e62199 (2020).
- M. D. Gurven, D. E. Lieberman, WEIRD bodies: Mismatch, medicine and missing diversity. Evol. Hum. Behav. 41, 330–340 (2020).
- C. R. A. Mondadori, D. J.-F. de Quervain, A. Buchmann, H. Mustovic, M. A. Wollmer, C. F. Schmidt, P. Boesiger, C. Hock, R. M. Nitsch, A. Papassotiropoulos, K. Henke, Better memory and neural efficiency in young apolipoprotein E ε4 carriers. *Cereb. Cortex* 17, 1934–1947 (2007).
- G. H. Weissberger, D. A. Nation, C. P. Nguyen, M. W. Bondi, S. D. Han, Meta-analysis of cognitive ability differences by apolipoprotein e genotype in young humans. *Neurosci. Biobehav. Rev.* 94, 49–58 (2018).
- K. R. Smith, H. A. Hanson, G. P. Mineau, S. S. Buys, Effects of BRCA1 and BRCA2 mutations on female fertility. Proc. R. Soc. B Biol. Sci. 279, 1389–1395 (2012).
- M. Gurven, J. Stieglitz, B. Trumble, A. D. Blackwell, B. Beheim, H. Davis, P. Hooper, H. Kaplan, The Tsimane health and life history project: Integrating anthropology and biomedicine. *Evol. Anthropol.* 26, 54–73 (2017).
- M. Gurven, M. Costa, Ben Trumble, J. Stieglitz, B. Beheim, D. Eid Rodriguez, P. L. Hooper, H. Kaplan, Health costs of reproduction are minimal despite high fertility, mortality and subsistence lifestyle. Sci. Rep. 6, 30056 (2016).
- M. E. Costa, B. Trumble, H. Kaplan, M. D. Gurven, Child nutritional status among births exceeding ideal family size in a high fertility population. *Matern. Child Nutr.* 14, e12625 (2018).
- A. D. Blackwell, M. A. Tamayo, B. Beheim, B. C. Trumble, J. Stieglitz, P. L. Hooper, M. Martin, H. Kaplan, M. Gurven, Helminth infection, fecundity, and age of first pregnancy in women. *Science* 350, 970–972 (2015).
- M. Gurven, H. Kaplan, A. Z. Supa, Mortality experience of Tsimane Amerindians of Bolivia: Regional variation and temporal trends. Am. J. Hum. Biol. 19, 376–398 (2007).
- K. Hill, A. M. Hurtado, Ache Life History: The Ecology and Demography of a Foraging People (Routledge, 2017).
- 66. N. Howell, Demography of the Dobe! Kung (Routledge, 2017).
- S. Bianca, B. Barrano, N. Cutuli, L. Indaco, A. Cataliotti, G. Milana, C. Barone, G. Ettore, No association between apolipoprotein E polymorphisms and recurrent pregnancy loss. *Fertil. Steril.* 93, 276 (2010).
- J. Rynekrova, D. Kasparova, V. Adamkova, T. Fait, J. A. Hubacek, Analysis of the potential role of Apolipoprotein E polymorphism in genetic predisposition to spontaneous abortion. Am. J. Reprod. Immunol. 67, 179–183 (2012).
- C. Hové, B. C. Trumble, A. S. Anderson, J. Stieglitz, H. Kaplan, M. D. Gurven, A. D. Blackwell, Immune function during pregnancy varies between ecologically distinct populations. *Evol. Med. Public Health* 2020, 114–128 (2020).
- D. J. Holman, Total Fecundability and Fetal Loss in Rural Bangladesh (The Pennsylvania State University, 1996).

Acknowledgments: We would like to thank the Tsimane participants, the Tsimane Health and Life History Project (THLHP) staff, and the Tsimane Gran Consejo. Funding: This work was supported by the National Institute on Aging within the National Institutes of Health (R01AG054442), National Science Foundation (1748282), and French National Research Agency under the Investments for the Future (Investissements d'Avenir) programme (ANR-17-EURE-0010). Author contributions: B.C.T.: study design, data curation, analysis, funding acquisition, project administration, visualization, writing, review, and editing. M.C.: study design, data

SCIENCE ADVANCES | RESEARCH ARTICLE

curation, analysis, review, and editing. T.K.: data curation, analysis, review, and editing. A.R.G.: study design, data curation, analysis, funding acquisition, review, and editing. D.K.C.: data curation, analysis, project administration, visualization, review, and editing. P.H.: data curation, analysis, project administration, visualization, review, and editing. A.J.L.: data curation, analysis, review, and editing. D.E.R.: data curation, funding acquisition, project administration, review, and editing. S.V.K.: data curation, analysis, review, and editing. K.B.: study design, data curation, analysis, funding acquisition, project administration, review, and editing. B.B.: data curation, analysis, project administration, visualization, review, and editing. R.M.: data curation, analysis, project administration, visualization, review, and editing. M.Gut.: data curation, project administration, review, and editing. G.S.T.: study design, data curation, funding acquisition, project administration, review, and editing. M.Gat.: study design, data curation, funding acquisition, project administration, review, and editing. J.S.: study design, data curation, analysis, funding acquisition, project administration, review, and editing. C.E.F.: study design, data curation, analysis, funding acquisition, project administration, review, and editing. H.K.: study design, data curation, analysis, funding acquisition, project administration, review, and editing. M.Gur.: study design, data curation, analysis, funding acquisition, project administration, review, and editing. Competing interests: The authors declare that they have no competing interests. Data and materials availability: Individual-level data are stored in the THLHP Data Repository and are available through restricted access for ethical reasons. THLHP's highest priority is the safeguarding of human subjects and minimization of risk to study participants. The THLHP adheres to the "CARE Principles for Indigenous Data Governance"

(Collective Benefit, Authority to Control, Responsibility, and Ethics), which assure that the Tsimane (i) have sovereignty over how data are shared, (ii) are the primary gatekeepers determining ethical use, (iii) are actively engaged in the data generation, and (iv) derive benefit from data generated and shared for use whenever possible. The THLHP is also committed to the "FAIR Guiding Principles for scientific data management and stewardship" (Findable, Accessible, Interoperable, Reusable). Requests for individual-level data should take the form of an application that details the exact uses of the data and the research questions to be addressed, procedures that will be used for data security and individual privacy, potential benefits to the study communities, and procedures for assessing and minimizing stigmatizing interpretations of the research results (see the following webpage for links to the data sharing policy and data request forms: https://tsimane.anth.ucsb.edu/data.html). Requests for individual-level data will require institutional IRB approval (even if exempt) and will be reviewed by an Advisory Council composed of Tsimane community leaders, community members, Bolivian scientists, and the THLHP leadership. The study authors and the THLHP leadership are committed to open science and are available to assist interested investigators in preparing data access requests.

Submitted 25 September 2022 Accepted 11 July 2023 Published 9 August 2023 10.1126/sciadv.ade9797

Science Advances

Apolipoprotein-#4 is associated with higher fecundity in a natural fertility population

Benjamin C. Trumble, Mia Charifson, Tom Kraft, Angela R. Garcia, Daniel K. Cummings, Paul Hooper, Amanda J. Lea, Daniel Eid Rodriguez, Stephanie V. Koebele, Kenneth Buetow, Bret Beheim, Riana Minocher, Maguin Gutierrez, Gregory S. Thomas, Margaret Gatz, Jonathan Stieglitz, Caleb E. Finch, Hillard Kaplan, and Michael Gurven

Sci. Adv., **9** (32), eade9797. DOI: 10.1126/sciadv.ade9797

View the article online

https://www.science.org/doi/10.1126/sciadv.ade9797

Permissions

https://www.science.org/help/reprints-and-permissions

Use of this article is subject to the Terms of service